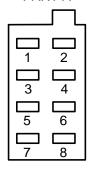
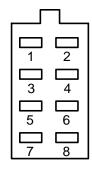
Parrot to Metra Color Code Cross Reference

ISO 10487-1 PART A



| PART A PIN | PARROT | METRA [®] | FUNCTION |
|------------|--------|--------------------|---------------|
| 1 | WHITE | GREEN/WHITE | MUTE 1 |
| 2 | YELLOW | BROWN | MUTE 2 |
| 3 | BLUE | BLUE/WHITE | MUTE 3 |
| 4 | ORANGE | RED | +12V IGNITION |
| 5 | GREEN | BLUE | ANTENNA PWR |
| 6 | BROWN | ORANGE/WHITE | ILLUMINATION |
| 7 | RED | YELLOW | +12V BATTERY |
| 8 | BLACK | BLACK | GROUND |

ISO 10487-1 PART B



| PART B PIN | PARROT | METRA [®] | FUNCTION |
|------------|--------|--------------------|-------------|
| 1 | WHITE | VIOLET | SPEAKER RR+ |
| 2 | GREY | VIOLET/BLACK | SPEAKER RR- |
| 3 | GREEN | GREY | SPEAKER RF+ |
| 4 | BLUE | GREY/BLACK | SPEAKER RF- |
| 5 | ORANGE | WHITE | SPEAKER LF+ |
| 6 | RED | WHITE/BLACK | SPEAKER LF- |
| 7 | BLACK | GREEN | SPEAKER LR+ |
| 8 | BROWN | GREEN/BLACK | SPEAKER LR- |

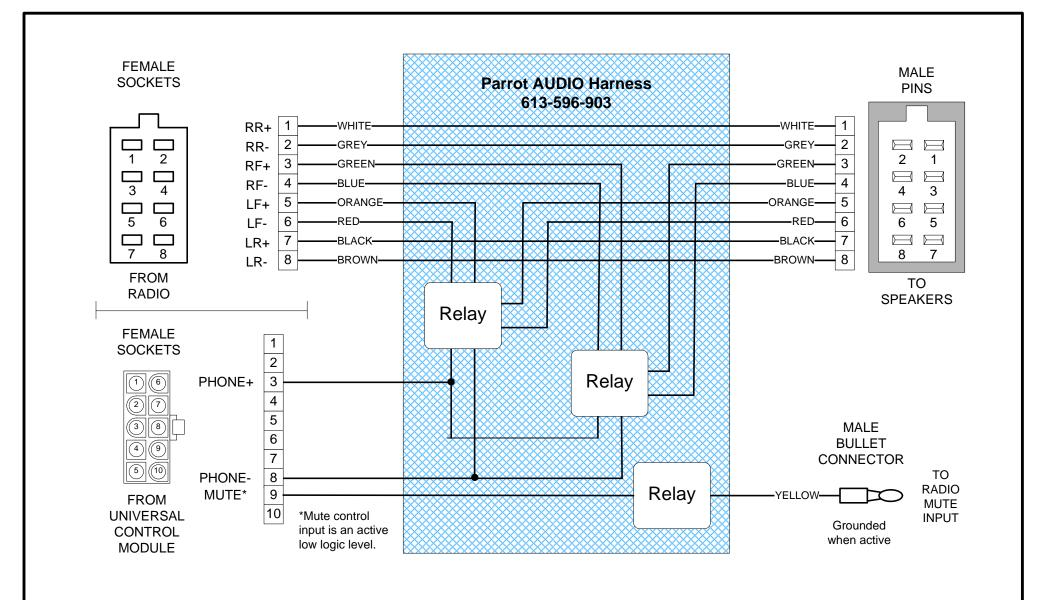
Parrot

FEMALE SOCKET **VIEW**

> Parrot Incorporated 150 West 25th Street Suite 505 New York, NY 10001 (212) 337-0056

IMPORTANT NOTE: This drawing is intended for use by MECP Certified installation personnel and is provided for reference use only. There is no warranty expressed or implied as to the accuracy of the information provided. This information is subject to change without notice. Current revisions may be available at www.parrot.biz.

| Drawn by: | Title: PARROT CK3X00 WIRING | |
|-------------|---------------------------------|-----------|
| JD WHITAKER | REFERENCE | |
| Approved: | Date: 10/04/2005 | Revision: |
| Approved: | Drawing number: CK-100405-JD | Sheet: |

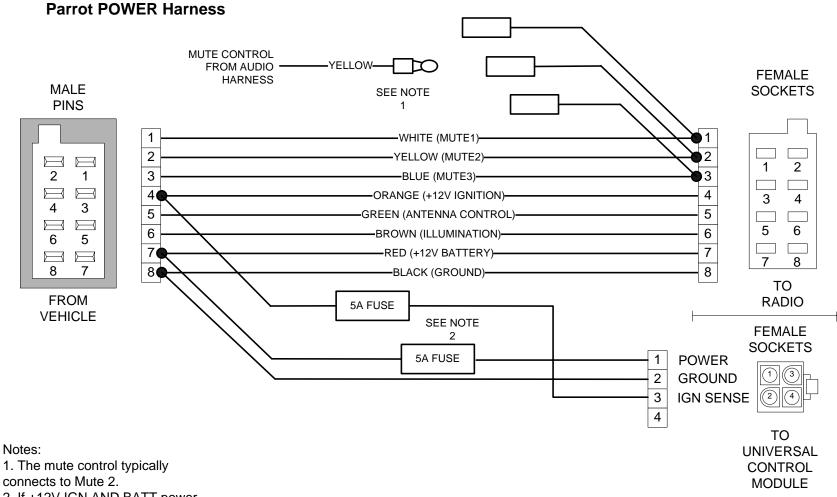


Parrot

Parrot Incorporated 150 West 25th Street Suite 505 New York, NY 10001 (212) 337-0056

IMPORTANT NOTE: This drawing is intended for use by MECP Certified installation personnel and is provided for reference use only. There is no warranty expressed or implied as to the accuracy of the information provided. This information is subject to change without notice. Current revisions may be available at www.parrot.biz.

| Drawn by: JD WHITAKER | PARROT CK3X00 REFERENCE | PARROT CK3X00 WIRING REFERENCE | |
|--------------------------|---------------------------------|-----------------------------------|--|
| Approved: | Date: 10/04/2005 | Revision: | |
| Approved: | Drawing number: CK-100405-JD | Sheet: 2 OF 3 | |



Notes:

connects to Mute 2.

2. If +12V IGN AND BATT power connections are cross-wired, the unit will not retain pairing or voice tags. Fuse holders may be swapped to solve this problem.



Parrot Incorporated 150 West 25th Street Suite 505 New York, NY 10001 (212) 337-0056

IMPORTANT NOTE: This drawing is intended for use by MECP Certified installation personnel and is provided for reference use only. There is no warranty expressed or implied as to the accuracy of the information provided. This information is subject to change without notice. Current revisions may be available at www.parrot.biz.

| Drawn by: JD WHITAKER | PARROT CK3X00 REFERENCE | PARROT CK3X00 WIRING REFERENCE | |
|--------------------------|---------------------------------|-----------------------------------|--|
| Approved: | Date: 10/04/2005 | Revision: | |
| Approved: | Drawing number: CK-100405-JD | Sheet: | |